

PYRAsense10 LPS10...

SPECTRALLY FLAT CLASS A PYRANOMETER SERIES

INTRODUCTION

PYRAsense is our new family of pyranometers that brings solar global radiation measurement to a higher level!

We produce a full range of pyranometers, all based on the thermopile principle, very precise.

Depending on the model and according to ISO 9060:2018 and WMO (World Meteorological Organization) recommendations, our PYRAsense are all classified as Spectrally Flat Class A, Class B and Class C.

The LPS10... is the top level of the series. It has been designed especially for those applications where the best performance is a must such as:

- Environemntal studies
- Research
- Meteorology
- PV monitoring

FEATURES

Integrated diagnostic for digital models

Internal temperature, relative humidity, and pressure sensors. You can keep an eye on the operating condition of your pyranometer and predict any maintenance work in advance, thus always ensuring reliable measurements.

Built-in **days-of-operation counter** to optimize your maintenance schedule effortlessly, ensuring peak performance.

Effortless installation

Integrated bubble level the adjustable feet to ease horizontal positioning during installation. Moreover, the pyranometer can be equipped with an optional tilt sensor which allows continuous monitoring of the correct installation.

Shield your investment

ASA protection screen to ensure unparalleled thermal stability against UV radiation, high impact and shock resistance. Moreover, this material remains free from yellowing and retains its properties unchanged over time.

CONFIGURATION & MEASUREMENT

The sensors

Using the PC application software DATAsense, it is possible to configure the sensor (e.g., Modbus parameters, measuring range for the analog output, etc.), monitor the measurements in real time and save the values detected during the connection in a file.

Passive, analog or RS485 Modbus-RTU isolated output + optional additional analog output

Configurable 0...10 V, 0...5 V, 0...1 V, 4...20 mA or 0...20 mA.

The irradiance range

It is configurable for the analog output.

Calibration report

The pyranometers are supplied factory calibrated according to ISO 9847:2023 (Type A1) standard and with an individual Calibration Report.





SMART TECHNOLOGY

Digital models with internal diagnostic sensors to keep operating conditions always under control.

Built-in days-of-operation counter.



EASY TO SET UP & QUICK TO INSTALL Integrated bubble level and optional tilt sensor to ensure accurate installation in any position.

Configuration and real time data monitoring via software.



ACCURATE & RELIABLE Supplied factory calibrated with individual Calibration Report. ISO 17025 Calibration Certificate available upon request.



ACCORDING TO THE STANDARD Spectrally Flat Class A according to ISO

WMO recommendations & IEC 61724-1 requirements fully compliant.



GREAT FLEXIBILITY Wide variety of outputs choice.



EXTENDED WARRANTY 4 years in addition to the standard 2 years for a total of 6 years warranty

Technical specifications according to ISO 9060:2018

Classification Spectrally Flat Class A Response time (95%) <2sa) response to a 200 W/m² < | ±7| W/m² thermal radiation Zero offset b) response to a 5 K/h change in < | ±2 | W/m2 ambient temperature a) total zero offset including the $< |\pm 10| W/m^2$ effects a), b) and other sources Long-term instability (1 year) < | ±0.5 | % Non-linearity <| ±0.2| % Directional response < | ±10 | W/m² (up to 80° with 1000 W/m² beam) Spectral error <| ±0.2| % Temperature response <| ±0.5| % (-10...+40°C) Tilt response <| ±0.2| %

Additional measurements in digital models

-40...+80 °C range temperature Internal resolution 0.1°C ± 0.5 °C (0...60 °C) accuracy relative humidity 0...100 %RH range resolution 0.1 %RH ±3%RH@25°C(20...80%RH) accuracy 300...1100 hPa range Internal 0.1 hPa resolution ± 1 hPa (0...60 °C) accuracy range 0°...+180° resolution 0.1° < 0.5° accuracy

Ordering codes

LPS10...

M00	Modbus output, without tilt
МОТ	Modbus output, with tilt
MA0	Modbus + configurable analog output, without tilt
MAT	Modbus + configurable analog output, with tilt
0C0	2-wire (current loop) 420 mA output
ОРО	mV output



General specifications

 $\begin{array}{ll} \text{Sensor} & \text{Thermopile} \\ \text{Typical} & \text{6...12}\,\mu\text{V/Wm}^{\text{-}2} \\ \text{sensitivity} & \end{array}$

 $Measuring \qquad -200...4000 \ W/m^2$

range The irradiance range for the analog output is 0...2000 W/m² by default,

and is configurable in LPS10Mxx

Resolution 0.1 W/m^2 Viewing angle $2\pi \text{ sr}$

Spectral range 283...2800 nm

(50%)

Output Dipending on the model:

• RS485 Modbus-RTU

 RS485 Modbus-RTU + analog configurable 4...20 mA (default), 0...20 mA, 0...1 V, 0...5 V or 0...10 V

• 2-wire (current loop) 4...20 mA

• passive in mV

Power supply 7...30 Vdc for RS485 output

10...30 Vdc for analog output 15...30 Vdc for 0...10 V output

Consumption Modbus output models: (digital 15 mA @ 24 Vdc models) 22 mA @ 12 Vdc

Modbus + analog output models: 37 mA @ 24 Vdc & lout=22 mA 43 mA @ 12 Vdc & lout=22 mA

Connection 5-pole M12

8-pole M12 (for LPS10MAx)

Weight 620 g approx.

Operating -40...+80 °C conditions 0...100 %RH

Max. altitude 6000 m

Bubble level < 0.2°

accuracy

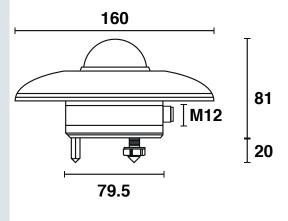
Protection IP 67

degree

Materials Housing: anodized aluminium

Screen: ASA Dome: optical glass

MTBF > 10 years



V 2.2

Senseca Italy Srl

Via G. Marconi, 5 - Selvazzano Dentro (PD) - Italy www.environmental.senseca.com sales.padua@senseca.com



PYRAsense02 LPS02...

SPECTRALLY FLAT CLASS B PYRANOMETER SERIES

INTRODUCTION

PYRAsense is our new family of pyranometers that brings solar global radiation measurement to a higher level!

We produce a full range of pyranometers, all based on the thermopile principle, very precise.

Depending on the model and according to ISO 9060:2018 and WMO (World Meteorological Organization) recommendations, our PYRAsense are all classified as Spectrally Flat Class A, Class B and Class C.

The LPS02...is the Class B of the series, particularly suitable for those applications where high performances are required such as:

- Environemntal studies
- Research
- Meteorology
- PV monitoring

FEATURES

Integrated diagnostic for digital models

Internal temperature, relative humidity, and pressure sensors. You can keep an eye on the operating condition of your pyranometer and predict any maintenance work in advance, thus always ensuring reliable measurements.

Built-in **days-of-operation counter** to optimize your maintenance schedule effortlessly, ensuring peak performance.

Effortless installation

Integrated bubble level the adjustable feet to ease horizontal positioning during installation. Moreover, the pyranometer can be equipped with an optional tilt sensor which allows continuous monitoring of the correct installation.

Shield your investment

ASA protection screen to ensure unparalleled thermal stability against UV radiation, high impact and shock resistance. Moreover, this material remains free from yellowing and retains its properties unchanged over time.

CONFIGURATION & MEASUREMENT

The sensors

Using the PC application software DATAsense, it is possible to configure the sensor (e.g., Modbus parameters, measuring range for the analog output, etc.), monitor the measurements in real time and save the values detected during the connection in a file.

Passive, analog or RS485 Modbus-RTU isolated output + optional additional analog output

Configurable 0...10 V, 0...5 V, 0...1 V, 4...20 mA or 0...20 mA.

The irradiance range

It is configurable for the analog output.

Calibration report

The pyranometers are supplied factory calibrated according to ISO 9847:2023 (Type A1) standard and with an individual Calibration Report





SMART TECHNOLOGY

Digital models with internal diagnostic sensors to keep operating conditions always under control.

Built-in days-of-operation counter.



EASY TO SET UP & QUICK TO INSTALL Integrated bubble level and optional tilt sensor to ensure accurate installation in any position.

Configuration and real time data monitoring via software.



ACCURATE & RELIABLE Supplied factory calibrated with individual Calibration Report. ISO 17025 Calibration Certificate available upon request.



ACCORDING TO THE STANDARD Spectrally Flat Class B according to ISO 9060.

WMO recommendations & IEC 61724-1 requirements fully compliant.



GREAT FLEXIBILITY
Wide variety of outputs choice.



EXTENDED WARRANTY 4 years in addition to the standard 2 years for a total of 6 years warranty

Caratteristiche tecniche secondo ISO 9060:2018

Classification Spectrally Flat Class B Response time (95%) < 10 s a) response to a 200 W/m² < | ±10| W/m² thermal radiation Zero offset b) response to a 5 K/h change in < | ±4| W/m² ambient temperature a) total zero offset including the $< | \pm 15| W/m^2$ effects a), b) and other sources Long-term instability (1 year) < | ±1| % Non-linearity <| ±1| % Directional response < | ±18 | W/m2 (up to 80° with 1000 W/m² beam) Spectral error <| ±0.5| % Temperature response <| ±1.5| % (-10...+40°C)

<| ±1| %

Additional measurements in digital models

-40...+80 °C range temperature Internal resolution 0.1 °C ± 0.5 °C (0...60 °C) accuracy relative humidity 0...100 %RH range resolution 0.1 %RH ±3%RH@25°C(20...80%RH) accuracy 300...1100 hPa range Internal 0.1 hPa resolution ± 1 hPa (0...60 °C) accuracy range 0°...+180° resolution 0.1° < 0.5° accuracy

Ordering codes

LPS02...

Tilt response

M00	Modbus output, without tilt
МОТ	Modbus output, with tilt
MA0	Modbus + configurable analog output, without tilt
MAT	Modbus + configurable analog output, with tilt
0C0	2-wire (current loop) 420 mA output
0P0	mV output

senseca

General specifications

Sensor Thermopile

Typical 6...12 µV/Wm⁻²
sensitivity

Measuring -200...4000 W/m²

range The irradiance range for the analog output is 0...2000 W/m² by default,

and is configurable in LPS02Mxx

Resolution 0.1 W/m^2 Viewing angle $2\pi \text{ sr}$

Spectral range 2

(50%) Output 283...2800 nm

Depending on the model:RS485 Modbus-RTU

 RS485 Modbus-RTU + configurable analog 4...20 mA (default), 0...20 mA, 0...1 V, 0...5 V or 0...10 V

• 2-wire (current loop) 4...20 mA

passive in mV

Power supply 7...30 Vdc for RS485 output

10...30 Vdc for analog output 15...30 Vdc for output 0...10 V

Consumption Models with Modbus output:

(digital 15 mA @ 24 Vdc models) 21 mA @ 12 Vdc

Models with Modbus + analog

output:

37 mA @ 24 Vdc & lout=22 mA 43 mA @ 12 Vdc & lout=22 mA

Connection 5-pole M12

8-pole M12 (only for LPS02MAx)

Weight 620 g approx.

Operating -40...+80 °C conditions 0...100 %RH

Max. altitude 6000 m

Bubble level < 0.2°

accuracy

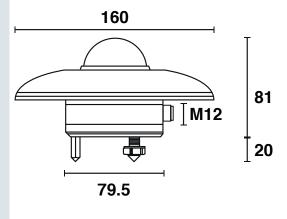
Protection IP 67

degree

Materials Housing: anodized aluminium

Screen: ASA Dome: optical glass

MTBF > 10 years



V 2.1

Senseca Italy Srl

Via G. Marconi, 5 - Selvazzano Dentro (PD) - Italy www.environmental.senseca.com sales.padua@senseca.com



PYRAsense03 LPS03...

SPECTRALLY FLAT CLASS C PYRANOMETER SERIES

INTRODUCTION

PYRAsense is our new family of pyranometers that brings solar global radiation measurement to a higher level!

We produce a full range of pyranometers, all based on the thermopile principle, very precise.

Depending on the model and according to ISO 9060:2018 and WMO (World Meteorological Organization) recommendations, our PYRAsense are all classified as Spectrally Flat Class A, Class B and Class C.

LPS03... is the class C pyranometer and, although it offers a more cost-effective and simpler approach to measuring solar radiation, it guarantees extreme measurement accuracy especially in application fields such as:

- Research
- Meteorology
- PV monitoring

FEATURES

Integrated diagnostic for digital models

Internal temperature, relative humidity, and pressure sensors. You can keep an eye on the operating condition of your pyranometer and predict any maintenance work in advance, thus always ensuring reliable measurements.

Built-in **days-of-operation counter** to optimize your maintenance schedule effortlessly, ensuring peak performance.

Effortless installation

Integrated bubble level the adjustable feet to ease horizontal positioning during installation. Moreover, the pyranometer can be equipped with an optional tilt sensor which allows continuous monitoring of the correct installation.

Shield your investment

ASA protection screen to ensure unparalleled thermal stability against UV radiation, high impact and shock resistance. Moreover, this material remains free from yellowing and retains its properties unchanged over time.

CONFIGURATION & MEASUREMENT

The sensors

Using the PC application software DATAsense, it is possible to configure the sensor (e.g., Modbus parameters, measuring range for the analog output, etc.), monitor the measurements in real time and save the values detected during the connection in a file.

Passive, analog or RS485 Modbus-RTU isolated output + optional additional analog output

Configurable 0...10 V, 0...5 V, 0...1 V, 4...20 mA or 0...20 mA.

The irradiance range

It is configurable for the analog output.

Calibration report

The pyranometers are supplied factory calibrated according to ISO 9847:2023 (Type A1) standard and with an individual Calibration Report.





SMART TECHNOLOGY

Digital models with internal diagnostic sensors to keep operating conditions always under control.

Built-in days-of-operation counter.



EASY TO SET UP & QUICK TO INSTALL Integrated bubble level and optional tilt sensor to ensure accurate installation in any position.

Configuration and real time data monitoring via software.



ACCURATE & RELIABLE Supplied factory calibrated with individual Calibration Report. ISO 17025 Calibration Certificate available upon request.



ACCORDING TO THE STANDARD Spectrally Flat Class C according to ISO

WMO recommendations & IEC 61724-1 requirements fully compliant.



GREAT FLEXIBILITY
Wide variety of outputs choice.



EXTENDED WARRANTY

1 year in addition to the standard 2
years for a total of 3 years warranty

Caratteristiche tecniche secondo ISO 9060:2018

Classification Spectrally Flat Class C Response time (95%) < 18 s a) response to a 200 W/m² < | ±15| W/m² thermal radiation Zero offset b) response to a 5 K/h change in < | ±4| W/m² ambient temperature a) total zero offset including the $< | \pm 20| W/m^2$ effects a), b) and other sources Long-term instability (1 year) < | ±1| % Non-linearity <| ±1| % Directional response < | ±20 | W/m2 (up to 80° with 1000 W/m² beam) Spectral error <| ±1| % Temperature response <| ±2| % (-10...+40°C)

<| ±1.5| %

Additional measurements in digital models

Tilt response

-40...+80 °C range temperature Internal resolution 0.1°C ± 0.5 °C (0...60 °C) accuracy relative humidity 0...100 %RH range resolution 0.1 %RH ±3%RH@25°C(20...80%RH) accuracy 300...1100 hPa range Internal 0.1 hPa resolution ± 1 hPa (0...60 °C) accuracy range 0°...+180° resolution 0.1° < 0.5° accuracy

Ordering codes

LPS03...

M00	Modbus output, without tilt
МОТ	Modbus output, with tilt
MA0	Modbus + configurable analog output, without tilt
MAT	Modbus + configurable analog output, with tilt
0C0	2-wire (current loop) 420 mA output
0P0	mV output

senseca

General specifications

Sensor Thermopile

Typical 5...15 µV/Wm⁻²
sensitivity

Measuring -200...4000 W/m²

range The irradiance range for the analog output is 0...2000 W/m² by default,

and is configurable in LPS03Mxx

Resolution 0.1 W/m^2 Viewing angle $2\pi \text{ sr}$

Spectral range (50%)

300...2800 nm

Output Depending on the model:

RS485 Modbus-RTU
 RS485 Modbus-RTU +
 configurable analog 4...20 mA
 (default), 0...20 mA, 0...1 V,
 0...5 V or 0...10 V

• 2-wire (current loop) 4...20 mA

passive in mV

Power supply 7...30 Vdc for RS485 output

 $10...30\,Vdc$ for analog output $15...30\,Vdc$ for output $0...10\,V$

Consumption Models with Modbus output: (digital 15 mA @ 24 Vdc

models) 21 mA @ 12 Vdc

Models with Modbus + analog output:

37 mA @ 24 Vdc & lout=22 mA 43 mA @ 12 Vdc & lout=22 mA

Connection 5-pole M12

8-pole M12 (only for LPS03MAx)

Weight 230 g approx.

Operating -40...+80 °C conditions 0...100 %RH

Max. altitude 6000 m

Bubble level < 0.2°

accuracy

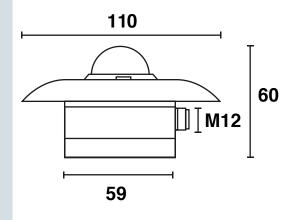
Protection IP 67

degree

Materials Housing: anodized aluminium

Screen: ASA Dome: optical glass

MTBF > 10 years



Senseca Italy Srl

V 2.2

Via G. Marconi, 5 - Selvazzano Dentro (PD) - Italy www.environmental.senseca.com sales.padua@senseca.com